

© alphaspirit - Fotolia.com

### POLICIES AND MEASURES TOOL

DANIELA PERL, DECEMBER 2021

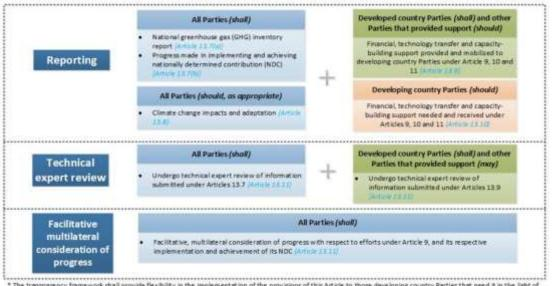


### **OVERVIEW**

- Reporting under UNFCCC
- Reporting under EU
  - Quality assurance and control
  - Reportnet 3 and EEA Dataviewer
- Serbien MRV Policies and Measures Tool

### **REPORTING UNDER PARIS AGREEMENT**

#### Article 13 of the Paris Agreement: transparency of action and support



<sup>\*</sup> The transparency framework shall provide flexibility in the implementation of the provisions of this Article to those developing country Parties that need it in the light of their capacities (Article 13.2);

\* The transparency framework shall recognize the special circumstances of the least developed countries and small island developing States (Article 13.3)



COP 24, 2018: Decision 18/CMA.1 Modalities, procedures and guidelines for the transparency framework for action and support referred to in Article 13 of the Paris Agreement (**MPG**)

### **REPORTING UNDER PARIS AGREEMENT**

- MRV → Enhanced Transparency Framework
- BUR → Biennial Transparency Report (BTR)
- overlapping phase of the existing MRV arrangements and the ETF:
  - the last biennial update reports (BUR): not later than the 31 December 2024
  - the **first** biennial transfer reports (BTR): at the latest by 31 December 2024 by all Parties
- Every 2 years
- information to be reported in the BTR defined in the modalities, procedures and guidelines (MPGs): 18/CMA.1 Article 13 of the Paris Agreement

- National Communications:
  - not affected by these changes
  - reporting on a 4-year cycle
  - Guidelines for developing country parties: 1/CP.16. for non-Annex I countries: 7/CP.8.
  - In the coming years, where the reporting of NC and BTR is required this can be done in conjunction



United Nations Climate Change

ACCHICY AUGTRINA **umwelt**bundesamt<sup>@</sup>

### PAM REPORTING UNDER PARIS AGREEMENT

Decision 18/CMA.1, paras 80-90:

- 80. Mitigation policies and measures, actions and plans, including those with mitigation co-benefits resulting from adaptation actions and economic diversification plans, related to implementing and achieving a nationally determined contribution under Article 4 of the Paris Agreement
- 81. To the extent possible, Parties shall organize the reporting of actions by sector (energy, transport, industrial processes and product use, agriculture, LULUCF, waste management and other).
- 82. Each Party shall provide the following information on its actions, policies and measures, to the extent possible, in a tabular format:
  - Name, Description; Objectives; Type of instrument (regulatory, economic instrument or other); Status (planned, adopted or implemented); Sector(s) affected (energy, transport, industrial processes and product use, agriculture, LULUCF, waste management or other); Gases affected; Start year of implementation; Implementing entity or entities.
- 83. Each Party may also provide the following information for each action, policy and measure reported:
  - Costs;
  - Non-GHG mitigation benefits;
  - How the mitigation actions as identified in paragraph 80 above interact with each other, as appropriate.
- 84. For each Party with an NDC under Article 4 of the Paris Agreement that consists of mitigation co-benefits resulting from Parties' adaptation actions and/or economic diversification plans consistent with Article 4, paragraph 7, information to be reported under paragraphs 80, 82 and 83 above includes relevant information on policies and measures contributing to mitigation co-benefits resulting from adaptation actions or economic diversification plans.
- 85. Each Party shall provide, to the extent possible, estimates of expected and achieved GHG emission reductions for its actions, policies and measures in the tabular format referred to in paragraph 82 above; those developing country Parties that need flexibility in the light of their capacities with respect to this provision are instead encouraged to report this information.
- 86. Each Party shall describe the <u>methodologies and assumptions</u> used to estimate the GHG emission reductions or removals due to each action, policy and measure, to the extent available. This information may be presented in an annex to its biennial transparency report.
- 87. Each Party should identify those actions, policies and measures that are no longer in place compared with the most recent biennial transparency report, and explain why they are no longer in place.
- 88. Each Party should identify its actions, policies and measures that influence GHG emissions from international transport.
- 89. Each Party should, to the extent possible, provide information about how its actions, policies and measures are modifying longer-term trends in GHG emissions and removals.
- 90. Each Party is encouraged to provide detailed information, to the extent possible, on the assessment of economic and social impacts of response measures.





- <u>https://unfccc.int/process-and-</u> <u>meetings/transparency-and-</u> <u>reporting/reporting-and-review-under-the-</u> <u>paris-agreement</u>
- Decision 18/CMA.1: <u>https://unfccc.int/sites/default/files/resource/C</u> <u>MA2018\_03a02E.pdf</u>



# United Nations Climate Change

• FAQ: <u>https://unfccc.int/enhanced-</u> <u>transparency-framework#eq-2</u>



# PAM REPORTING UNDER EU EU LEGAL TEXTS

- Governance of the Energy Union and Climate Action Regulation (EU 2018/1999):
  - Article 18 (1) (a), Annex VI
- Implementing Regulation (EU 2020/1208):
  - Article 37
  - Annex XXIV sets the structure and format for reporting information on national greenhouse gas policies and measures.
- are fully in line with the Paris Agreement
- reporting by 15.March 2021 and every two years thereafter; substantial changes to the information shall be communicated annual
- Member States shall make available to the public, in electronic form any relevant assessment of the costs and effects of national policies and measures





# GOVERNANCE OF THE ENERGY UNION AND CLIMATE ACTION REGULATION (EU 2018/1999):

ANNEX VI

#### POLICIES AND MEASURES INFORMATION IN THE AREA OF GHG EMISSIONS

Information to be included in the reports referred to in Article 18:

- a description of their national system for reporting on policies and measures, or groups of measures, and for reporting on projections of anthropogenic GHG emissions by sources and removals by sinks pursuant to Article 39(1) or information on any changes made to that system where such a description has already been provided;
- (b) updates relevant to their long-term strategies referred to in Article 15 and progress in implementing those strategies;
- (c) information on national policies and measures, or groups of measures, and on implementation of Union policies and measures, or groups of measures, that limit or reduce GHG emissions by sources or enhance removals by sinks, presented on a sectoral basis and organised by gas or group of gases (HFCs and PFCs) listed in Part 2 of Annex V. That information shall refer to applicable and relevant national or Union policies and shall include:
  - the objective of the policy or measure and a short description of the policy or measure;
  - (ii) the type of policy instrument,
  - (iii) the status of implementation of the policy or measure or group of measures;
  - (iv) indicators used to monitor and evaluate progress over time;
  - (v) where available, quantitative estimates of the effects on emissions by sources and removals by sinks of GHGs broken down into:
    - the results of ex aute assessments of the effects of individual or groups of policies and measures on the mitigation of climate change. Estimates shall be provided for a sequence of four future years ending with 0
      or 5 immediately following the reporting year, with a distinction between GHG emissions covered by Directive 2003/87/EC, Regulation (EU) 2018/842 and Regulation (EU) 2018/841,
    - the results of an post assessments of the effects of individual or groups of policies and measures on the mitigation of climate change where available, with a distinction between GHG emissions covered by Directive 2003/87/EC, Regulation (EU) 2018/842 and Regulation (EU) 2018/841;
  - (vi) available estimates of the projected costs and benefits of policies and measures, as well as estimates of the realised costs and benefits of policies and measures.
  - (vii) all existing references to the assessments of the costs and effects of national policies and measures, to information in the implementation of Union policies and measures that limit or reduce GHG emissions by sources or enhance removals by sinks and to the underpinning technical reports;
  - (viii) an assessment of the contribution of the policy or measure to the achievement of the long-term strategy referred to in Article 15;
- (d) information on planned additional national policies and measures, or groups of measures, envisaged with a view to limiting GHG emissions beyond their commitments under Regulation (EU) 2018/842 and Regulation (EU) 2018/841;
- (e) information regarding the links between the different policies and measures, or groups of measures, reported pursuant to point (c) and the way such policies and measures, or groups of measures, contribute to different projection

B IIIEL DER PRASENTATION

AGENCY AUSTRIA MILLAY CILDULIUCSAINT

### **IMPLEMENTING REGULATION (EU 2020/1208):**

Article 36

#### Reporting on national systems for policies and measures and projections

Member States shall provide the description of their national systems for reporting on policies and measures, or groups of measures, and projections referred to in point (a) of Annex VI to Regulation (EU) 2018/1999 in the format set out in Annex XXIII to this Regulation.

#### Article 37

#### Reporting on national policies and measures

1. Member States shall report the information on their national policies and measures, or groups of measures, referred to in point (c) of Annex VI to Regulation (EU) 2018/1999 in the formats set out in Annex XXIV to this Regulation.

- 2. Member States shall report the following information in a textual format:
- (a) the updates relevant to their long-term strategies referred to in point (b) of Annex VI to Regulation (EU) 2018/1999;
- (b) planned additional policies and measures referred to in point (d) of Annex VI to Regulation (EU) 2018/1999;
- (c) links between different policies and measures and the contribution of those policies and measures to different projection scenarios, as referred to in point (e) of Annex VI to Regulation (EU) 2018/1999.



# INFORMATION TO BE REPORTED VIA WEBFORM

- the <u>objective</u> of the policy or measure and a <u>short description</u> of the policy or measure;
- the type of policy instrument;
- the status of implementation;
- <u>indicators</u> used to monitor and evaluate progress over time;
- where available, quantitative estimates of the <u>effects</u> on emissions by sources and removals by sinks of GHGs

- available estimates of the projected and realised costs and benefits of policies and measures;
- all existing <u>references to the assessments</u> of the costs and effects of national policies and measures, to information in the implementation of Union policies and measures that limit or reduce GHG emissions by sources or enhance removals by sinks and to the underpinning technical reports;
- an assessment of the <u>contribution of the policy or</u> <u>measure to the achievement of the long-term</u> <u>strategy</u> referred to in Article 15;

## **INFORMATION TO BE REPORTED**

Annex XXIV Implementing Regulation (EU 2020/1208)

- Table 1: Sectors, gases and type of policy instrument
- Table 2: Available results of ex-ante and ex-post assessments of the effects on mitigation of climate change
- Table 3: Available projected and realised costs and benefits on mitigation of climate change

### ADDITIONAL INFORMATION TO BE REPORTED

in textual form (technical Report)

- Updates relevant to the LTS (Longterm strategies)
- information on planned additional national policies and measures, envisaged with a view to limiting GHG emissions beyond the Member states commitments under Regulation (EU) 2018/842 and Regulation (EU) 2018/841;
- information regarding the links between the different policies and measures, and the way such policies and measures, contribute to different projection scenarios.

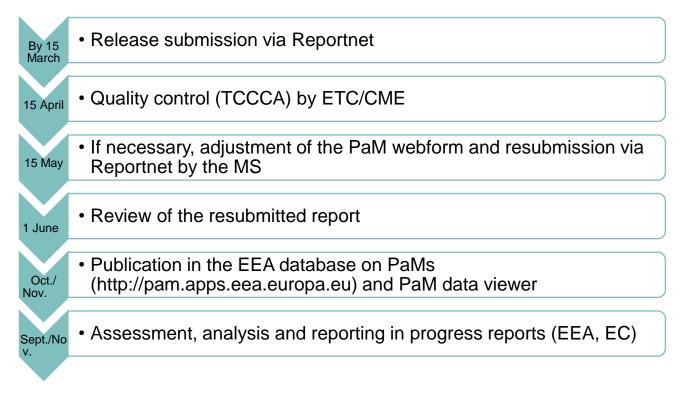
### **REPORTING TO THE EU**

Via Reportnet 3.0 (https://reportnet.europa.eu/)

= e-platform for reporting environmental data to the EEA and European Commission



### EU REPORTING TIMELINE



ACCOMPTIGUENT umwelt bundesamt

## QUALITY ASSURANCE AND QUALITY CONTROL

### • Who?

• European Topic Center on Climate Change Mitigation and Energy (ETC/CME) on behalf of the EEA

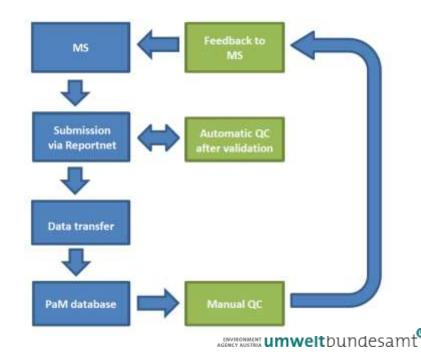
### • Why?

 to ensure timeliness, completeness, consistency, comparability, coherence, transparency and accuracy of the PaMs information

### • What?

- specific quality checks are performed on the submissions by Member States
- the results of the quality checks are communicated to Member States
- After quality control, the data is published in the EEA PaM viewer

#### Overview of the quality control process for PaMs



## QUALITY ASSURANCE AND QUALITY CONTROL

### • Timeliness

- Submission on time
- Transparency
  - the PaM is identifiable and underlying methods are clearly referenced
  - enough information is provided in the name, objective and description for the PaM to be distinguished from other similar national policies
- Completeness
  - all relevant climate mitigation PaMs are included
  - all information on national climate PaMs is provided
- Consistency
  - the reporting is consistent and in line with good practices and guidelines

### • Coherence

- whether the reported PaMs are coherent with GHG projections reporting
- Compare WEM and WAM GHG projections
- Comparability
  - Ensure that the reporting across Member States is comparable
- Accuracy
  - To assess whether *ex ante* estimates of policy impacts are credible
  - comparisons against the reported projections and other datasets

### EEA DATAVIEWER

### https://www.eea.europa.eu/themes/climate/national-policies-and-measures

All the information on policies and measures reported by European countries to reduce greenhouse gas emissions and to achieve climate change and energy targets

Q Search term							Filter by		
Carry		Name of policy or manager	ingle policy of	Party and an	from of	Status of	Pales Inset	Country	
10111	anger and a		press of subscripts	manual as Industrial to the group	pating institutes	inglementation	101207	Single policy or measure, m.	
autor.	1.	All Argument Printipes Streems	lings.	Steps had	Research.	inglational	81.875.	GHO(s) affected	
	1	Second Subscreent Second	Ingo .	Sight Fall	Dones.	represent	81.475.100	Sectorol affected	
Alera (	к.	Automotive Disease and Disease	lingh .	Sign Sec.	Distantia.	angen and a	austriana.	Citiger (Trivers)	
ALC: N		Increase the starts of contrastics	lingte	Sugarhan .	Romanna,	Ingenerated	8-175 HD	Type of pullcy matument	
Antes		weath havings same and	Traja	langer hans	Rep. March	highlight	A-175.100	Status of implementation	
		where and industry			Planning			Entities responsible for im	
Autor	*	every control of the part	244	State for	Tag in the	sugar contact		Implementation period start	
849478 -	1	Normal Intelligence to the Statement	trap.	Property le	Reports.	and country.		is the policy or measure re	
A.070		Movid dolt in endormentals Pracely Connect Involution	tright .	11-10-1-1-1-1	Report to	inguinanted	-	Union bolicy which resulte	
		Summing the Party of Street of Stree	144	Sugar Park	Burgets, Information	in provide the	80	Projection scename in which	
autro -	н.	Not to set that if it means	Single .	0.001000	Received.	highlight	-	Policy impacting EU 875, EL.	
-							+	Total GHS emissions reslut	





Governance of the Energy Union and Climate Action Regulation (EU 2018/1999): https://eur-lex.europa.eu/legal-content/EN/TXT/?uri=CELEX:32020R1208

Implementing Regulation (EU 2020/1208): <u>https://eur-lex.europa.eu/legal-content/EN/TXT/?uri=CELEX:32020R1208</u>

Guidance Documents: <u>https://www.eionet.europa.eu/reportnet/docs/govreg/policies-and-measures</u>

Reportnet 3.0: https://reportnet.europa.eu/

EEA Dataviewer: <u>https://www.eea.europa.eu/themes/climate/national-policies-and-measures</u>





- Is a tool for collection and maintenance of the national PAMs
- is based on the information required under EU Energy Governance Regulation and UNFCCC MPGs
- additional entries are possible to allow for country specific information
- Accessible to all stakeholders user roles can be defined
- Accessible to the public
- Download function of data for reporting under UNFCCC and EU





Is a tool for collection and maintenance of the national PAMs

	Patrins.	Name	Shirt description	Status	Last therget at
10.8	27	Cimete change soucedon, train-	Contracting citrates change requires change in behaviour of all accors in society from top way decision making at public and private wark to daily consumption patterns. Change a tract operated through a multitude of consultation in	Parried	11/12/0221, 10:25 🗇 🖌 🖞
10.0	.2E	Adaptation of subswitch tachn	Mature series advised musical mouph properiods of Spirits and variable instances of her crust with the priving loss mating for some using and acture many processes and ignored the crust with the priving loss mating for some using and acture many processes and ignored to experiments.	Parmat	11(12(222), 1828 🔘 🥒 🖞
Q3	25	Research, training and assessme.	In order to notice the where bits of the Techan forest to circles change impacts and is be able to explore the full mitigation potential of the measures included in this action plan, the whole forestly system in Techa meab to be c.	Patrint	14/11/0521 (BH25 🗇 🖌 🔿
R3 .	24	Definition of guide these for the	This masses for space the adoption of a space of both their and the space of the sp	Parried	16/11/02/01 19:55 🕸 🖌 f
R1	23	Regeneration of over meture st.	The objective is to remove over means their from the financiands which have be production capacity leven registric COI effects and acaditat naturally or extincted, new financiands with high productions placed minute where.	Parried	11/12/2021 18:25 🚳 🖌 🖸
	11	Short Roses + Panacions (SR):	This measure process an area of applicing 1500 Accesses annually to be established using populars and villance as the main true species. Annual indexmercin 380 is 10 HB/harus to age 10 and 10 HB/harus the Demonstration.	Pannat	16/11/2021 09:55 @ 🥒 🛛
	21	Conversion of copposito high f.	The measure precises the small convertion of 1000 hard cossists them to righ them; in guildpare case of been to cossists thread to convertion into right them; it the presentent of francing anelocation of for-	Parriel	ienaz), 955 @ 🖌 🖞
P2	-20	Соць то Макиче Ронал Малары.	. One to native from management is one of the compensate of sublimate from management and means that in the present means that will ensure a constant predictivity willing and period provision in this	Parriet	16/11/0001: 39:55 🛇 🖌 🛛
43 -	14	Affanetasian	This measure precision in a flow that way year up to 2000 land should be continued up to 2000. This requires the additional effortation of 2000 has compared to the survey average laws of 2000 has in order to a	Pannet	14/11/2021, 19:55 @ 🖌 🖸
P3	18	Breading for ingher milli yields	A genetic season for cover with types mill yields may record owned emissions if the covined is record due to limbed market outers. An increase in mill yields per zow will also increase emissions per coving the overcome	Parnet	Maritania 2018 🗇 🖌 🕇
D	100	intrapial langung mara in bind	Law many to spectra constant downers the Carbon and the state of the s	Datial	iaman mai A

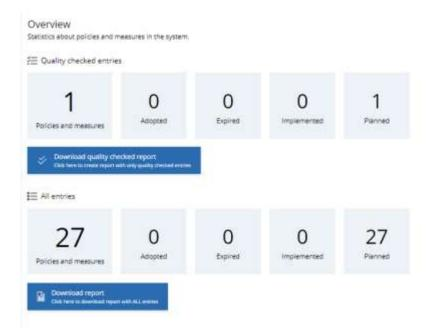


### • Is a tool for collection and maintenance of the national PAMs

#### Related documents Management of related documents of this module. Upitiad new file Drop a file here to start the upload Cith here on drag a file to used the uplication Maximum day, 10:MD Tole Description Last changed at 🖉 🍲 🗢 Dolcarna Docoment of the 855 Ducteines Reporting on greathouse gas policies and measures under Regulation (2012)1919 on the Dovernance of the Energy Union al. 12/12/0021, 17:41 @ 210 1 C O Instances 2712(2011, 1421 @ P ] Teles 1: Relation of the complete in the Science of Telescond Strengther Completion (Strengther Programmer), Provide American Strengther (Strengther Programmer), Provide Strengther ( 800 Camp 2 Made Germaner Insurement Reputation, and 20 Annal Mar 17-12-010 - 12-14 W - P = TO O HANNEY MANAGEMENT Table 3. Reporting in promotion ( so lot and for priority Priority Prior South grant and South grant and Michael With Report and Reputation atri2:0001, 4100 @ 2.0 101120001-1418-0 P.C. 1 C C Prisent Lines Table 2. Instances to minimum and available property of policies and maximum of used implementing Registrics. All 38. Annuals, A ■ Q ⊕ Learning providence 1712-2007 1418 @ / D Tente To Covertness gas proventers to gas a set program Corporation Replaced, Ar. 31, Arbit 2011



• Is a tool for collection and maintenance of the national PAMs





- is based on the information required under
  - EU Governance and Implementing Regulation and
  - UNFCCC MPGs

Policy and Measure Edit policy and measure details	×
OB/11/2021, 11:07     Obrit Mesinavic     Wesing of Dreservening Transient	Remove quality cries formation approximation to part
General / Mandatory	v
Table 1 - Indicators	¥
Table 2 - Evente assessment	*
Table 2 - Ex-post assessment	×.
Table 3 - Costs and benefits	÷
Addoenal	u.

• additional entries are possible to allow for country specific information



- Accessible to all stakeholders
- Accessible to the public
- user roles can be defined where different Users get different rights to enter data, do data queries or read only





- Download functions of data for reporting under UNFCCC and EU
  - 1. Download to excel of quality checked report
  - 2. Download to excel of all data entries
  - 3. Display of NDC relevant Policies and Measures





### **CONTACT & INFORMATION**

Daniela Perl

Daniela.Perl@umweltbundesamt.at

**Denis Masinovic** 

denis.masinovic@umweltbundesamt.at

Umweltbundesamt www.umweltbundesamt.at Trainings on the use of MRV-IT tool developed within the project "Establishing Transparency Framework for the Republic of Serbia

Zoom • 14th Dec. 2021

